Where are we in the global energy transition?

Sergey Paltsev
Massachusetts Institute of Technology







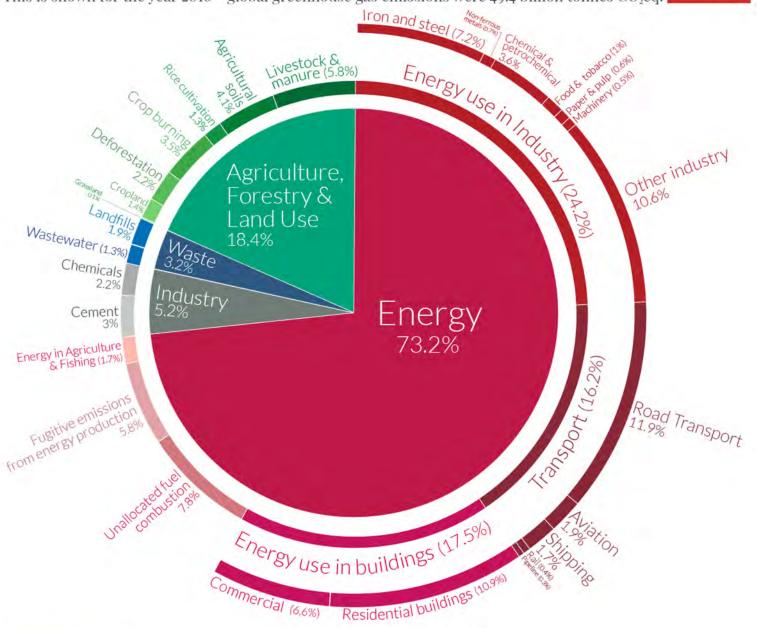


International Energy Policy
Conference
Seoul, Korea
June 27, 2022

Global greenhouse gas emissions by sector

Our World in Data

This is shown for the year 2016 – global greenhouse gas emissions were 49.4 billion tonnes CO₂eq.

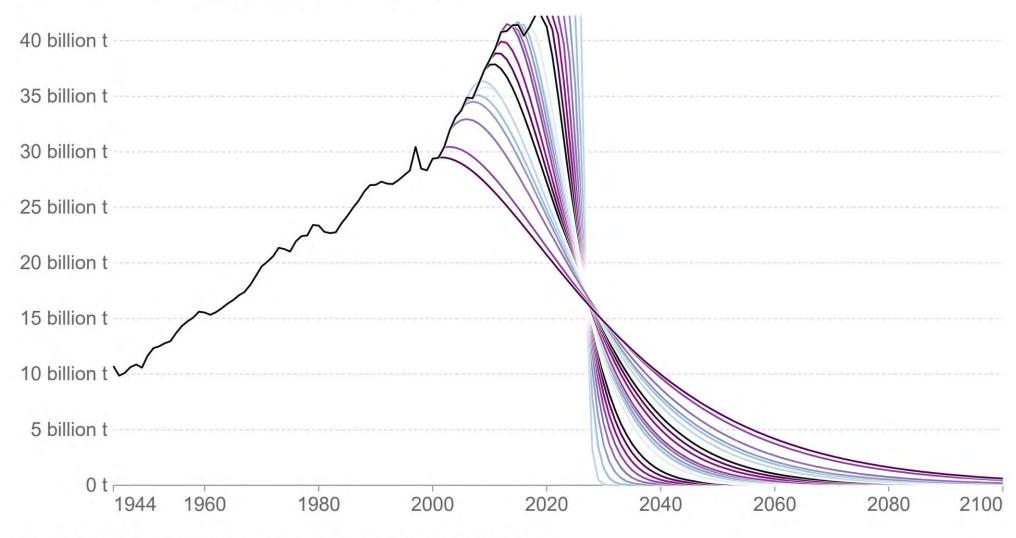




CO2 reductions needed to keep global temperature rise below 1.5°C



Annual emissions of carbon dioxide under various mitigation scenarios to keep global average temperature rise below 1.5°C. Scenarios are based on the CO₂ reductions necessary if mitigation had started – with global emissions peaking and quickly reducing – in the given year.





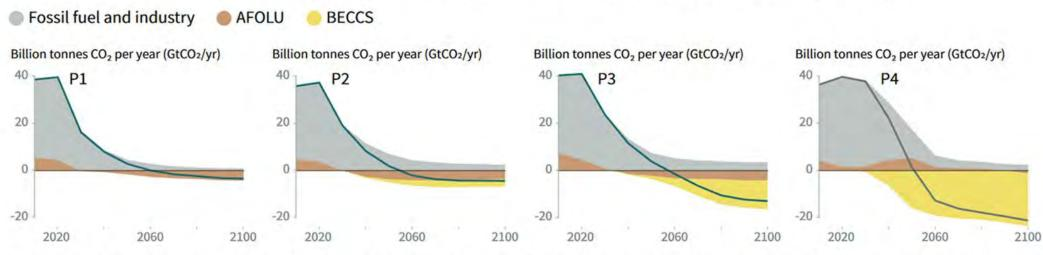
Source: Robbie Andrews (2019); based on Global Carbon Project & IPPC SR15

Note: Carbon budgets are based on a >66% chance of staying below 1.5°C from the IPCC's SR15 Report.

OurWorldInData.org/co2-and-other-greenhouse-gas-emissions • CC BY

The world has to decarbonize...

Breakdown of contributions to global net CO₂ emissions in four illustrative model pathways



P1: A scenario in which social, business and technological innovations result in lower energy demand up to 2050 while living standards rise, especially in the global South. A downsized energy system enables rapid decarbonization of energy supply. Afforestation is the only CDR option considered; neither fossil fuels with CCS nor BECCS are used.

P2: A scenario with a broad focus on sustainability including energy intensity, human development, economic convergence and international cooperation, as well as shifts towards sustainable and healthy consumption patterns, low-carbon technology innovation, and well-managed land systems with limited societal acceptability for BECCS.

P3: A middle-of-the-road scenario in which societal as well as technological development follows historical patterns. Emissions reductions are mainly achieved by changing the way in which energy and products are produced, and to a lesser degree by reductions in demand.

P4: A resource- and energy-intensive scenario in which economic growth and globalization lead to widespread adoption of greenhouse-gas-intensive lifestyles, including high demand for transportation fuels and livestock products. Emissions reductions are mainly achieved through technological means, making strong use of CDR through the deployment of BECCS.



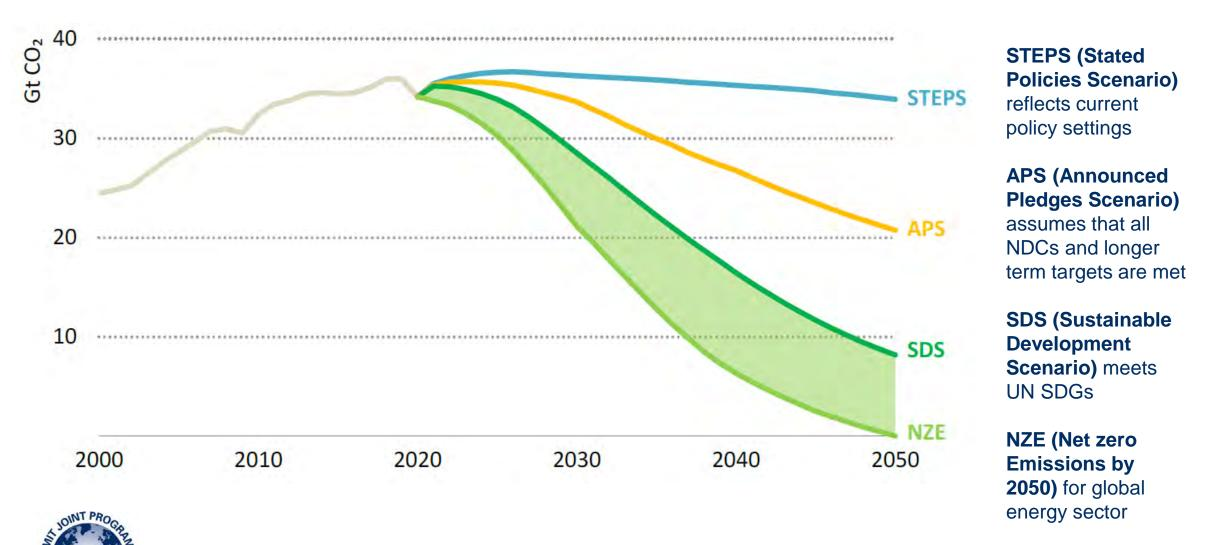
...at an unprecedented pace



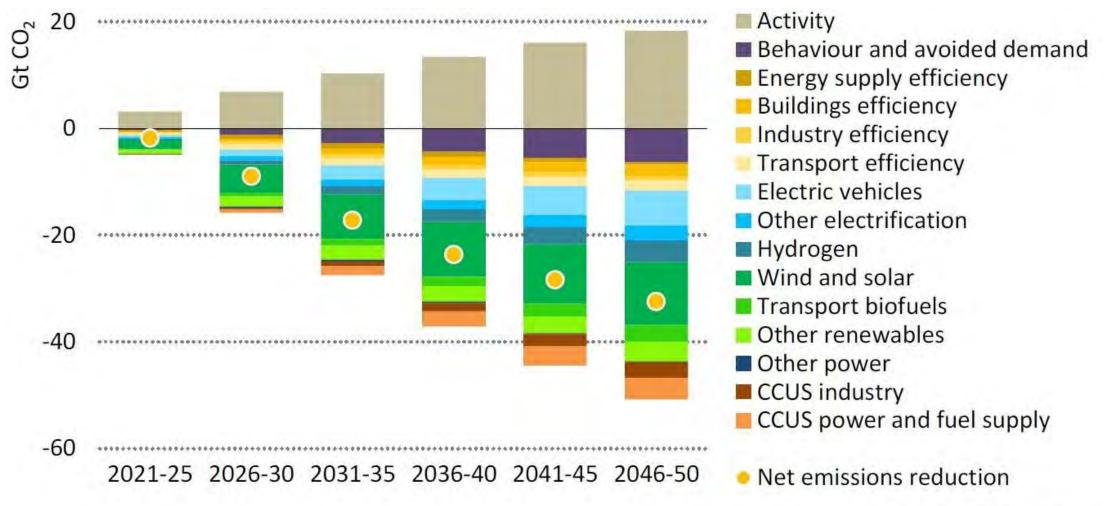
1965 1970 1975 1980 1985 1990 1995 2000 2005 2010 2015 2020 2025 2030 2035 2040 2045 2050

— History — High 1.5C range — Low 1.5C range

IEA 2021 World Energy Outlook: Goals vs Reality



Wide range of measures and technologies are needed







Source: IEA Net Zero by 2050 (2021)



Power sector



Industry



Transport

- **Nuclear fusion**
- Next-generation energy storage
- Carbon Capture and Storage (CCS)

- Hydrogen in steelmaking
- Iron ore electrolysis
- Carbon Capture and Storage (CCS)

- Hydrogen aviation/shipping
- Hyperloops
- Advanced biofuel supply
- **Next-generation energy** storage



Buildings

Alternative building

cement

materials for steel and

Bio-char

- Ocean liming
- Direct Air Carbon Capture (DACC)
- Biomass Carbon Capture and Storage (BECCS)

Carbon removal



Also important: Demand Side Management



Technological readiness in net-zero scenarios?

https://globalchange.mit.edu/news-media/jp-news-outreach/affordable-direct-air-capture-myth-or-reality

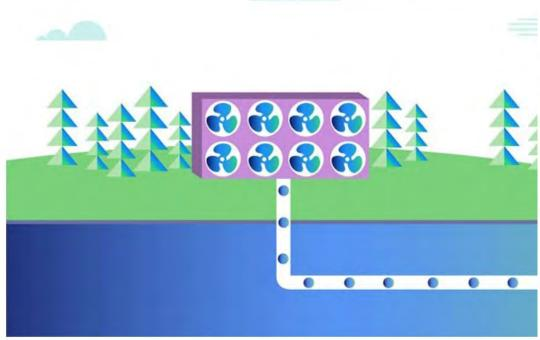
Global Environmental Change 68 (2021) 102262



Contents lists available at ScienceDirect

Global Environmental Change

journal homepage: www.elsevier.com/locate/gloenvcha



The economics of bioenergy with carbon capture and storage (BECCS) deployment in a 1.5 °C or 2 °C world

Mathilde Fajardy ^{a, b}, Jennifer Morris ^{c, d}, Angelo Gurgel ^{c, d}, Howard Herzog ^d, Niall Mac Dowell ^{a, b}, Sergey Paltsev ^{c, d, *}

Jun 08, 2022

Affordable direct air capture: myth or reality?

MIT seminar explores economic feasibility of technology that could play a key role in the energy transition

By Mark Dwortzan | MIT Joint Program on the Science and Policy of Global Change



https://globalchange.mit.edu/news-media/jp-news-outreach/affordable-direct-air-capture-myth-or-reality

^a Centre for Environmental Policy, Imperial College London, Exhibition Road, London SW7 1NA, UK

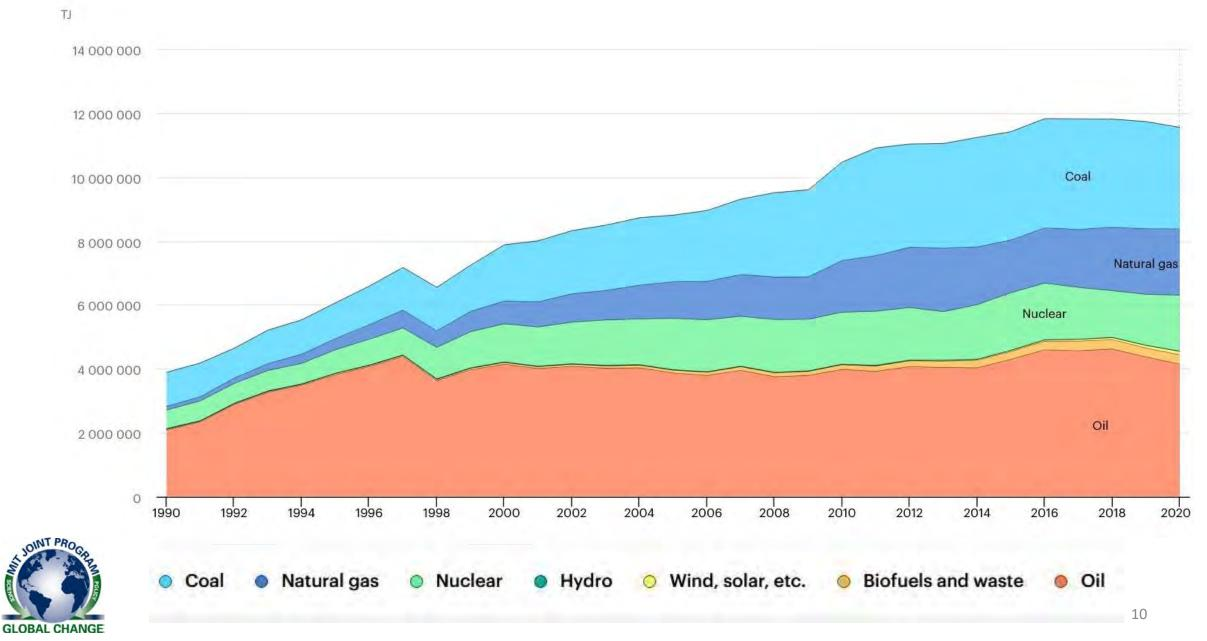
b Centre for Process Systems Engineering, Imperial College London, Exhibition Road, London SW7 2AZ, UK

c Joint Program on the Science and Policy of Global Change, Massachusetts Institute of Technology, 77 Massachusetts Ave, Cambridge, MA 02139, USA

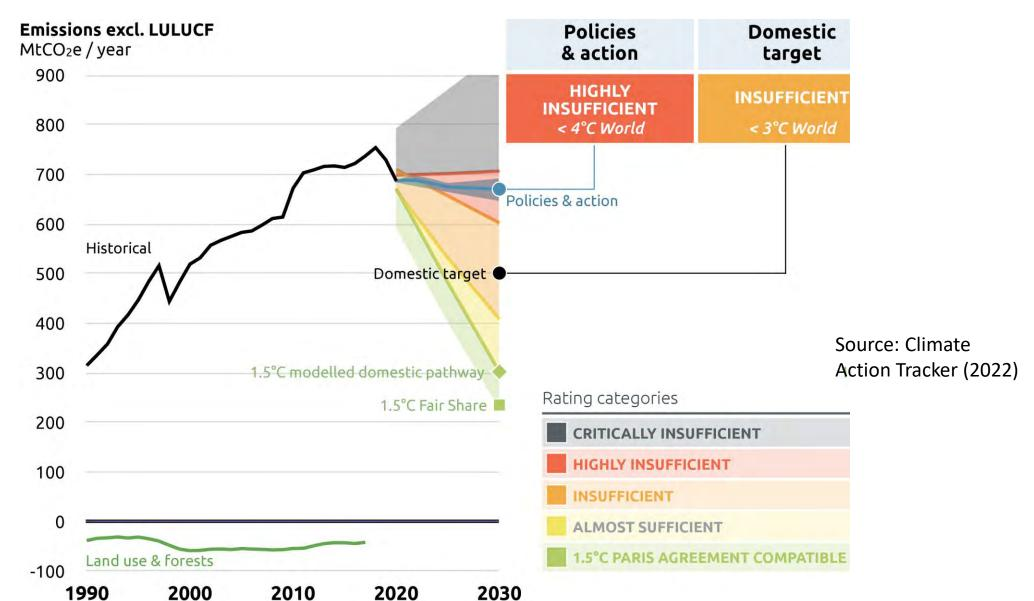
d MIT Energy Initiative, 77 Massachusetts Avenue, Cambridge MA 02139, USA

Korea's primary energy (1990-2020)

Source: IEA (2022)



Korea's targets: 2030 - 40% below 2018 levels; 2050 - net zero





https://globalchange.mit.edu/publication/17279

Climate Change Economics, Vol. 10, No. 3 (2019) 1950010 (23 pages) © The Author(s)

DOI: 10.1142/S2010007819500106



THE ECONOMIC, ENERGY, AND EMISSIONS IMPACTS OF CLIMATE POLICY IN SOUTH KOREA

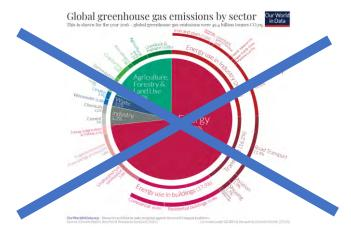
While focusing on the pervious Korea's NDC targets for 2030, the paper finds that:

"From the perspective of the GHG price required, the South Korean NDC is among the most ambitious."



How do we get to net-zero emissions? How quickly?

Pledges by numerous governments and companies to reach net-zero greenhouse gas (GHG) emissions, but Action Plans are needed



Opportunities and challenges for **scalable** low-carbon energy options

Economic: Do we have technologies? Are they economically competitive? Do we have policies to support them? Lifestyle changes?

Geopolitical: Impacts of de-carbonization on other goals? COVID implications for a rise of protectionism? Stability of energy exporters? Impacts of Russia-Ukraine war?



Environmental: Physical risks from climate change will be there regardless of emission reduction. Impacts from low-carbon options (e.g., car battery recycling). Minerals for clean energy transition.

Thank you

Questions or comments?

Please contact Sergey Paltsev at paltsev@mit.edu







